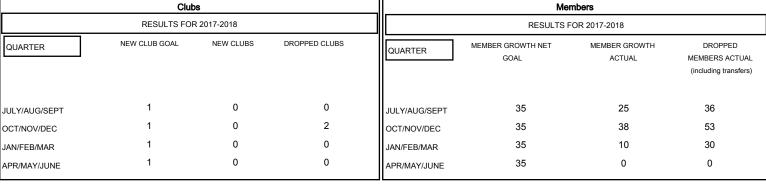


## MONTHLY MEMBERSHIP PROGRESS REPORT

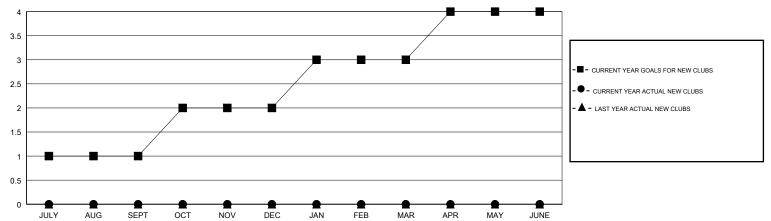
## District 2 E1

Results as of: 01/31/2018

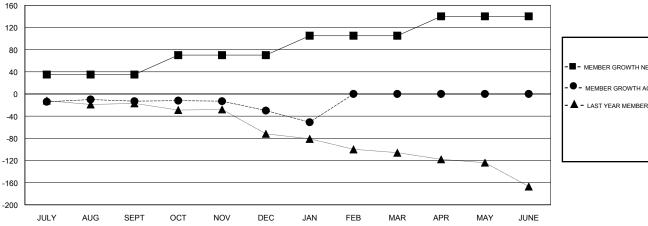




## GOALS AND ACTUAL NEW CLUBS CUMULATIVE



## GOALS AND ACTUAL MEMBERS CUMULATIVE



-■- MEMBER GROWTH NET GOAL
- ● - MEMBER GROWTH ACTUAL
- ▲ - LAST YEAR MEMBERSHIP ACTUAL

DROPPED CLUBS: 2	
DROPPED MEMBERS	
DECEASED	5
CLUB CANCELLED	16
OTHER	98
TOTAL	119

21 CLUBS OF 51 ADDED 1 OR MORE	
NEW MEMBERS	

FEMALE	287 (26.60%)	
Women Percentage Fiscal	Year Goal: 35%	
TOTAL FAMILY UNIT MEMBE	RS	101
FAMILY MEMBERS PAYING H	HALF	51
DUES		

792 (73.40%)

**GENDER DISTRIBUTION** 

MALE

CLICK HERE FOR CUMULATIVE

MEMBERSHIP DATA